

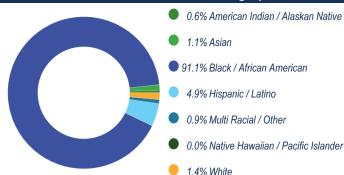
LANKENAU HIGH SCHOOL

2021-22 SCHOOL PROGRESS REPORT ON EDUCATION AND EQUITY

Principal Name | Ms Jessica Mcatamney
Address | 201 Spring Ln
Phone | 215-400-3420 Website | lankenau.philasd.org/
Report Type | High School Grades in Report | 9-12
Admissions Category | Criteria-Based
Turnaround Model | N/A
Receives K8 Report | No
Oct 1 Enrollment | 349

School Code | 6540 Sector | District Network | Network 1

Student Enrollment and Demographics



358

Total Number of Students Served for 10+ Days Over the Year

1.7%

% English Learners

12.3%

% Students with IEPs

64.5%

% Economically Disadvantaged

Student Attendance

34.1%

% Students Attending at Least 95% of Instructional Days

67.3%

% Students Attending at Least 90% of Instructional Days

Score Level

Level 5

Performance

At or Above Target in

2 out of 8 Eligible Metrics

25.0 %

Improvement

Insufficient Data for Score

Goal Performance (All Students)

GOAL 4 | % of 11th Graders Proficient on Algebra, Biology, & Literature Keystones

Score: 22.4 %

-9.3 pts from 2021-2022 target

NOT MEETING

Meeting Target

Not Meeting Target

no data prior year

GOAL 5 | % of 12th Grade Career and Technical Education (CTE) Students Meeting Industry Standards

Insufficient Sample

for Score

Insufficient Data for Score

Performance

Insufficient Data

Insufficient Data for Score

Improvement

Insufficient Data

for Score

Level

Black / African American

American Indian / Alaskan Native

Asian

Insufficient Data for Score

Insufficient Data for Score

Hispanic / Latino

Insufficient Data for Score

Insufficient Data for Score

Multi Racial / Other

Insufficient Data for Score

Insufficient Data for Score

Native Hawaiian / Pacific Islander

Insufficient Data for Score

Insufficient Data for Score

White

Insufficient Data for Score

Insufficient Data for Score

English Learners

Insufficient Data for Score

Insufficient Data for Score

Students with IEPs

Insufficient Data for Score

Insufficient Data for Score

Economically Disadvantaged

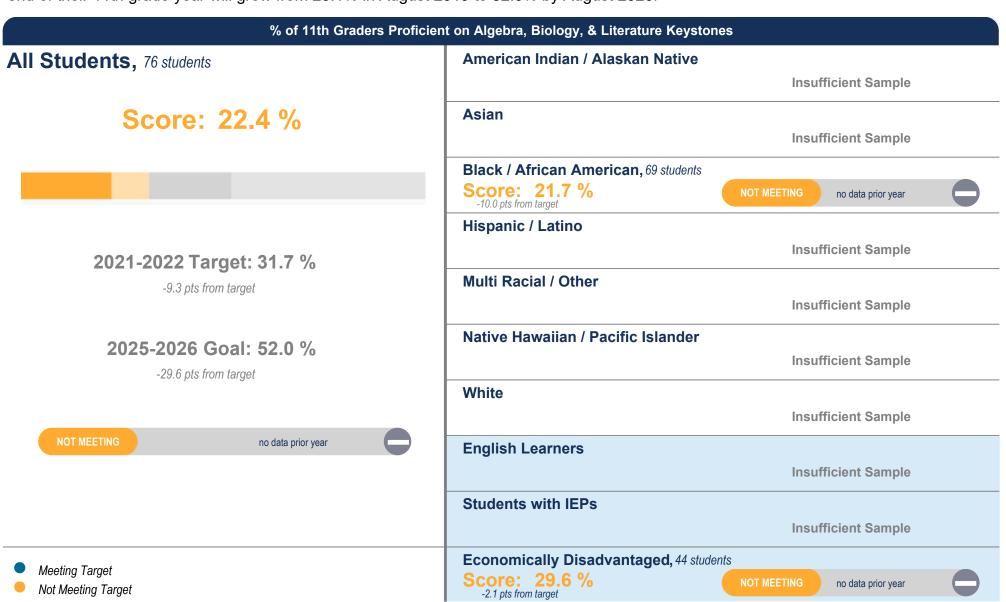
Insufficient Data for Score

Insufficient Data for Score

Goal 4 - Keystone Proficiency

School Code | 6540 School Name | Lankenau High School

Goal 4: The percentage of students who are proficient on all three state high school assessments (Algebra, Literature, and Biology) by the end of their 11th grade year will grow from 26.1% in August 2019 to 52.0% by August 2026.



Goal 5 - Career and Technical Education

Graduation and College Readiness

School Code | 6540 School Name | Lankenau High School

Goal 5: The percentage of Career and Technical Education (CTE) students who pass an industry standards-based competency assessment by the end of their 12th grade year will grow from 54.5% in August 2019 to 80.0% in August 2026.

% of 12th Grade CTE Students Meeting Industry Standards

All Students

Insufficient Sample

AP, IB, or Dual Enrollment Course Metrics

1.1 %

of 12th Grade

% of Students Meeting Standard on AP Exam, on IB Exam, or in Dual Enrollment Course by End 34.4 %

% of Student

% of Students
Participating in but Not
Meeting Standard on AP
Exam, IB Exam, or Dual
Enrollment Course by the
End of 12th Grade

% of Students Not Participating in AP Exam, IB Exam, or Dual Enrollment Course by the End of 12th Grade

64.5 %

Other Key Metrics

96.9 %

56.5 %

58.1 %

Ninth-Grade On-Track Rate First-Fall Matriculation

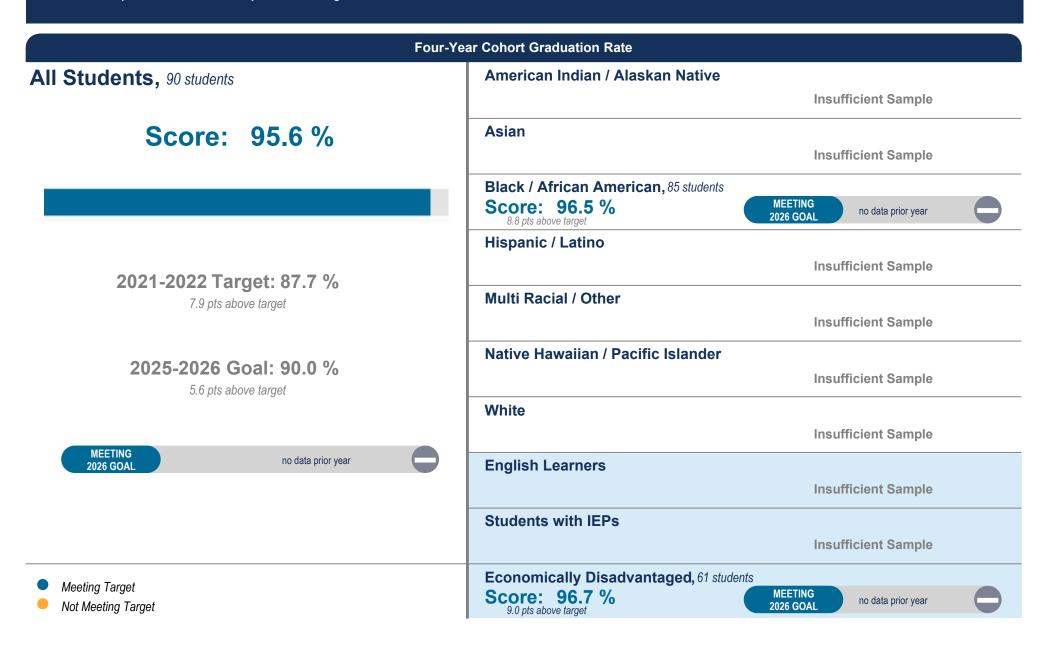
% of Students Completing the FAFSA by End of 12th Grade

Meeting Target

Not Meeting Target

Graduation and College Readiness

School Code | 6540 School Name | Lankenau High School



Graduation and College Readiness

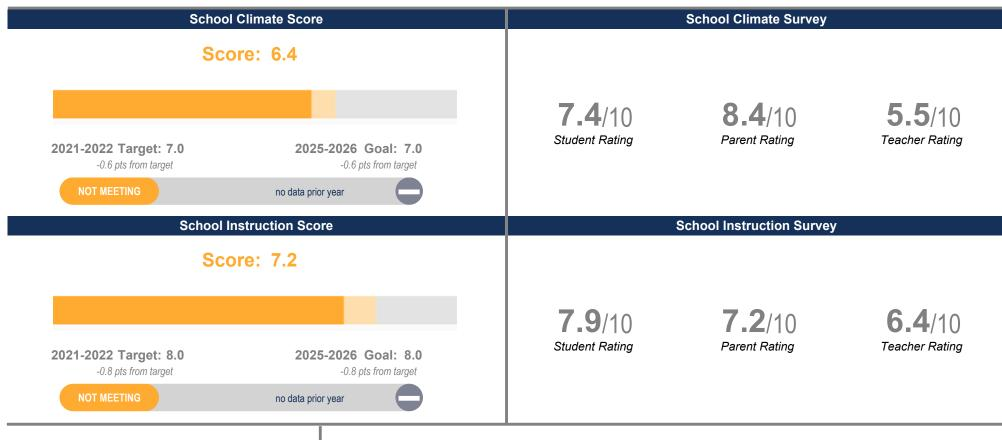
School Code | 6540 School Name | Lankenau High School

Four-Year Cohort Dro	p-Out Rate	Four-Year Cohort Continuation Rate			
All Students 2 out of 90 students Score: 2.2%	, D	All Students 2 out of 90 students Score: 2.2%			
American Indian / Alaskan Native	Insufficient Sample	American Indian / Alaskan Native	Insufficient Sample		
Asian	Insufficient Sample	Asian	Insufficient Sample		
Black / African American 2 out of 85 students	Score: 2.4%	Black / African American 1 out of 85 students	Score: 1.2%		
Hispanic / Latino	Insufficient Sample	Hispanic / Latino	Insufficient Sample		
Multi Racial / Other	Insufficient Sample	Multi Racial / Other	Insufficient Sample		
Native Hawaiian / Pacific Islander	Insufficient Sample	Native Hawaiian / Pacific Islander	Insufficient Sample		
White	Insufficient Sample	White	Insufficient Sample		
English Learners	Insufficient Sample	English Learners	Insufficient Sample		
Students with IEPs	Insufficient Sample	Students with IEPs	Insufficient Sample		
Economically Disadvantaged 0 out of 61 students	Score: 0.0%	Economically Disadvantaged 2 out of 61 students	Score: 3.3%		

Guardrail 1 - Welcoming and Supportive Schools

School Code | 6540 School Name | Lankenau High School

Guardrail 1: Every school will be a safe, welcoming and healthy place where our students, staff and community want to be and learn each day. This means that our schools will be: 1) environmentally safe and clean; and 2) spaces with inclusive climates that provide students with access to robust social, emotional, and mental health supports.



Meeting Target

Not Meeting Target



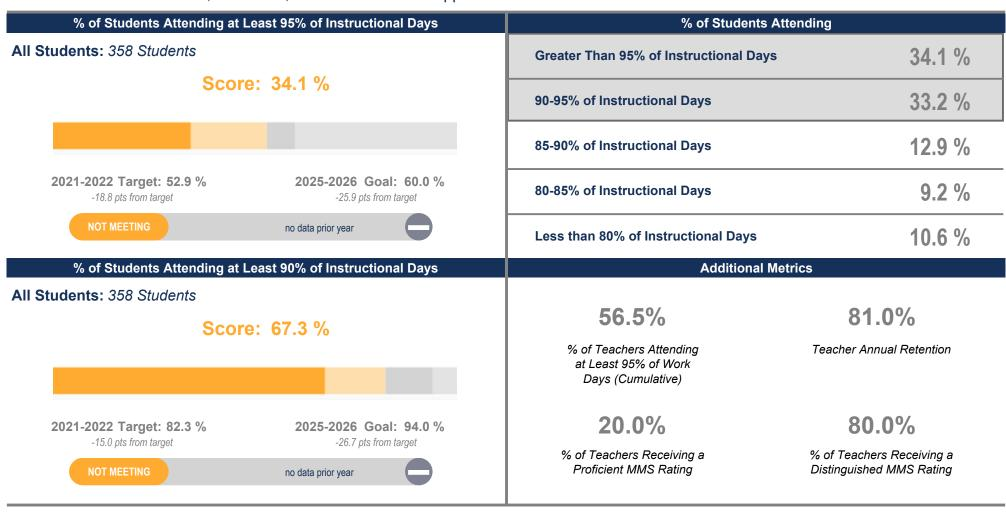
Yes

School Has at Least 2 Behavioral/Mental Health Support FTEs per 500 Students

Guardrail 1 - Welcoming and Supportive Schools

School Code | 6540 School Name | Lankenau High School

Guardrail 1: Every school will be a safe, welcoming and healthy place where our students, staff and community want to be and learn each day. This means that our schools will be: 1) environmentally safe and clean; and 2) spaces with inclusive climates that provide students with access to robust social, emotional, and mental health supports.



Meeting Target

Not Meeting Target

Guardrail 2 - Enriching and Well-rounded School Experiences

Guardrail 3 - Partnering with Parents / Family Members

School Code | 6540 School Name | Lankenau High School

Guardrail 2: Every student will have a well-rounded education with co-curricular opportunities, including arts and athletics, integrated into the school experience.

Guardrail 3: Every parent and guardian will be welcomed and encouraged to be partners in their child's school community.

% of Students Participating in Co-Curricular / Athletics Activities **School Relationship Score** Score: 6.9 % of Students Participating in Co-Curricular / Athletics Activities 2021-2022 Target: 8.0 **Data Unavailable** -1.1 pts from target **NOT MEETING** no data prior year **Additional Metrics** Yes School Has a SAC/Parent Advisory Group Yes School Has a SAC/Parent Advisory Group That Meets Regularly Meeting Target Number of SAC/Parent Advisory Group Not Meeting Target Meetings

Guardrail 4 - Addressing Racist Practices

School Code | 6540 School Name | Lankenau High School

Guardrail 4: Our students' potential will not be limited by practices that perpetuate systemic racism and hinder student achievement.

	Suspension Disproportionality			% of Students Receiving Zero Out-of-School Suspensions		
	% of Enrollment (Total Enrollment)		% of Suspensions Given to Each Subgroup	All Students: 358	Students	
All Students	(349)					
American Indian / Alaskan Native	0.6 %	(2)	0.0 %	98.0 %		
Asian	1.2 %	(4)	0.0 %			
Black / African American	91.1 %	(318)	85.7 %	2021-2022 Target 3.0 pts above ta		26 Goal: 95.0 % .0 pts above target
Hispanic / Latino	4.9 %	(17)	14.3 %	MEETING	no data pric	or vear
Multi Racial / Other	0.9 %	(3)	0.0 %	2026 GOAL	no data pile	or year
Native Hawaiian / Pacific Islander	0.0 %	(0)	0.0 %	Disproportion	ality in AP, IB, and Dual Enr	ollment Courses
White	1.4 %	(5)	0.0 %	_ All Students	Black / African American	Hispanic / Latino
English Learners	1.7 %	(6)	0.0 %	55.9 %	58.8 %	0.0 %
Students with IEPs	12.3 %	(43)	14.3 %			
Economically Disadvantaged	64.5 %	(225)	57.1 %	Meeting TargetNot Meeting Tar	rget	